Acceo Transphere Procedure to consult the due balance and the invoices



To view your due balance and unpaid invoices

- 1. Open one of the received emails: "CTAL Votre facture #XXXXX est maintenant disponible".
- Click on "Consulter et payer ma facture".

Can't see the email? Please check your junk mail.

CTAL - Votre facture n° 122288 est maintenant disponible



NOUVELLE FACTURE DISPONIBLE

CTAL 600, Boul. A Paquette Bur.203 Mont-Laurier, Québec, QC, J9L1L4 Tél: 8196232825

Site internet : www.ctal.ca

CTAL utilise maintenant la plateforme sécurisée ACCEO Transphere pour vous transmettre vos factures et vous permettre de les payer en ligne.

Vous pouvez donc consulter, enregistrer, imprimer et payer vos factures en ligne.

Pour faciliter le paiement de vos factures, vous pouvez ajouter à votre portefeuille les cartes de crédit et les comptes bancaires que vous utilisez couramment.

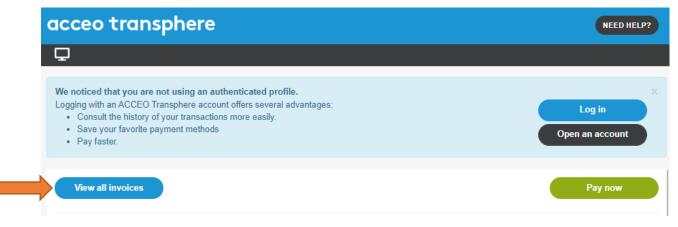
Votre facture n° 122288 est maintenant disponible

Consulter et payer ma facture

Si vous avez déjà effectué le paiement de cette facture, veuillez ne pas tenir compte de ce courriel.

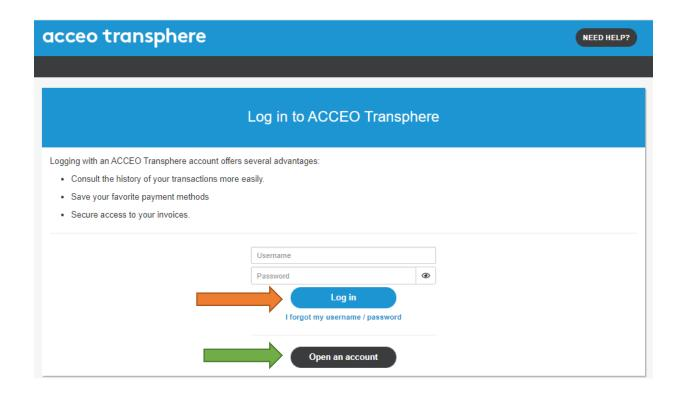
3. Click on "View all invoices".

This allow you to consult all your unpaid invoices.



4. Login to Acceo transphere

If you are not registered, you will need to create a new account to view your previous invoices, payment history and due balance.



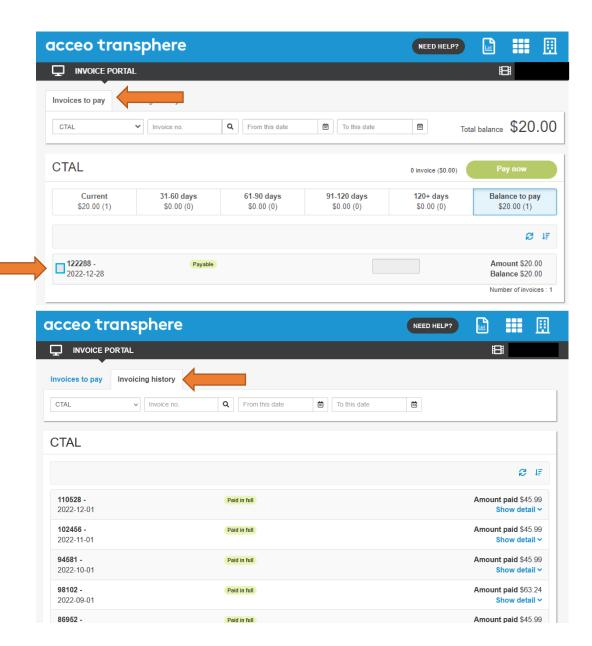
View past due balances

This step allows you to view all your invoices.

 The "Invoices to pay" tab provides information on the due balance and details on invoices that have not been paid.

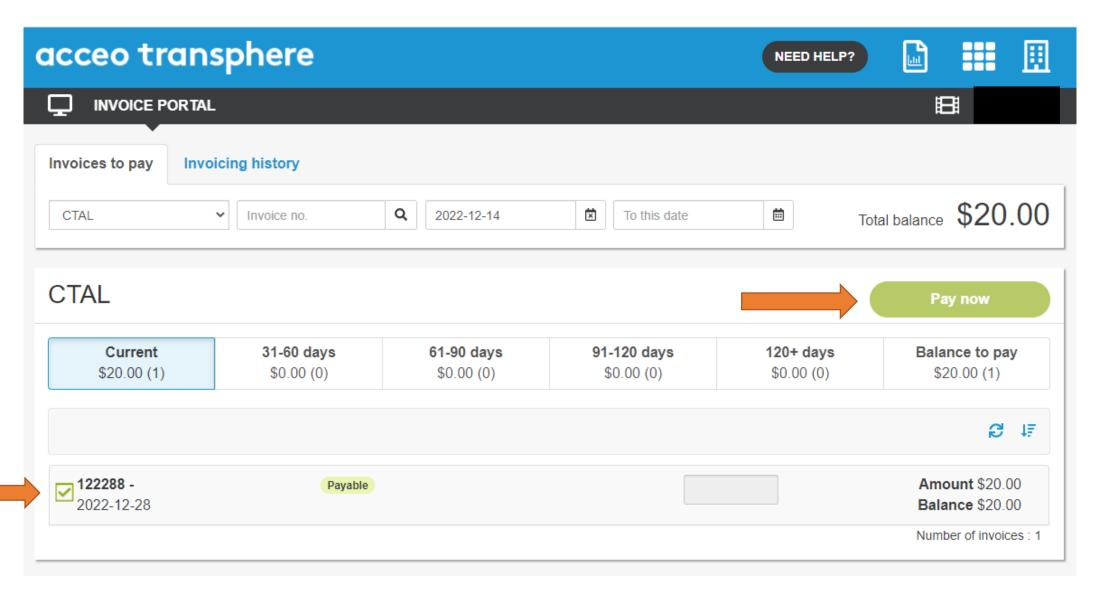
You can now select the invoices you wish to pay.

2. The "Billing History" tab gives you access to all invoices that have been paid.



To make a payment

1. When your invoices are selected, click on the "Pay Now" tab



2. You are now ready to make your payment.

You can pay your invoices via your bank account or via your credit card. Complete the required information and then click on "Pay".

